Exhibit 1

State Scorecard Summary of Health System Performance Across Dimensions

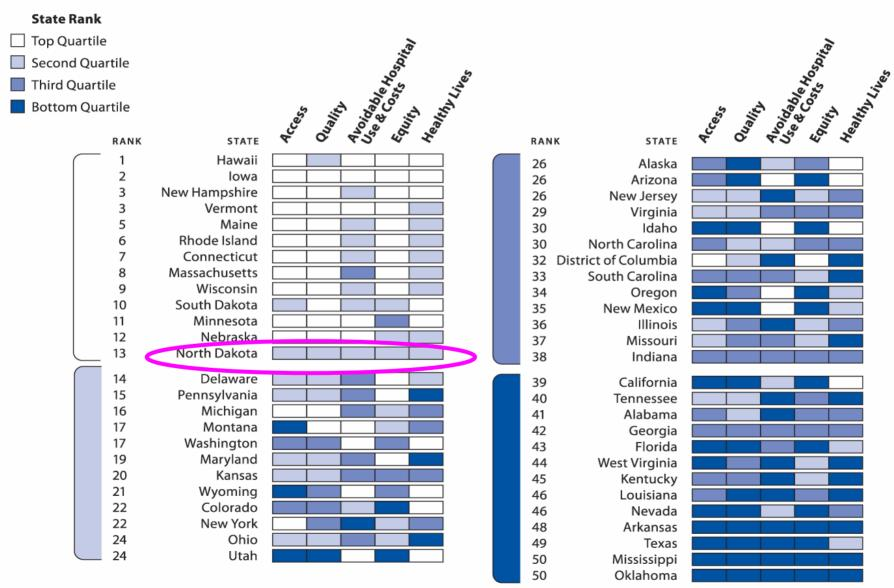


Exhibit 2. North Dakota Health Professional Shortage Areas, Critical Access Hospitals, and Network Affiliates

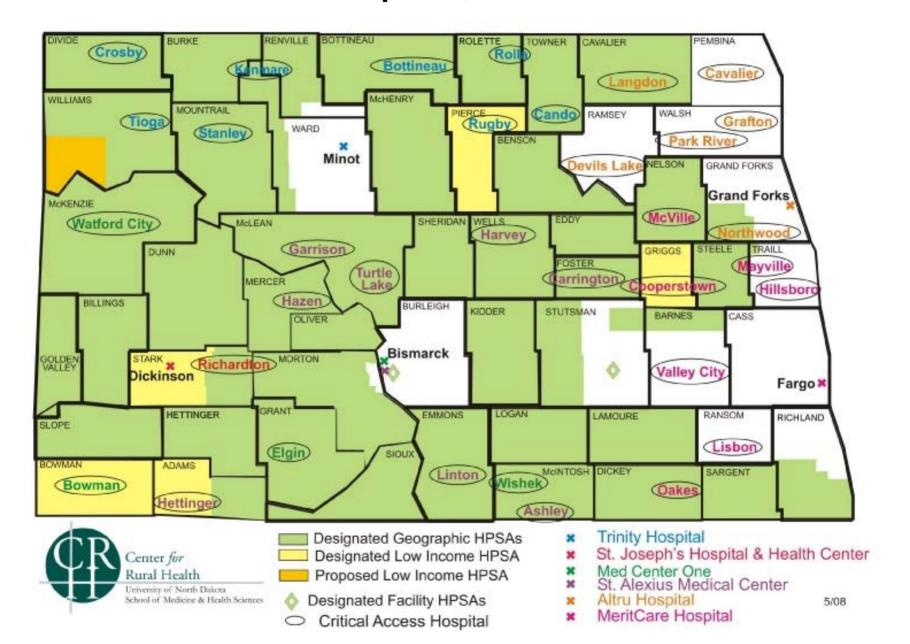
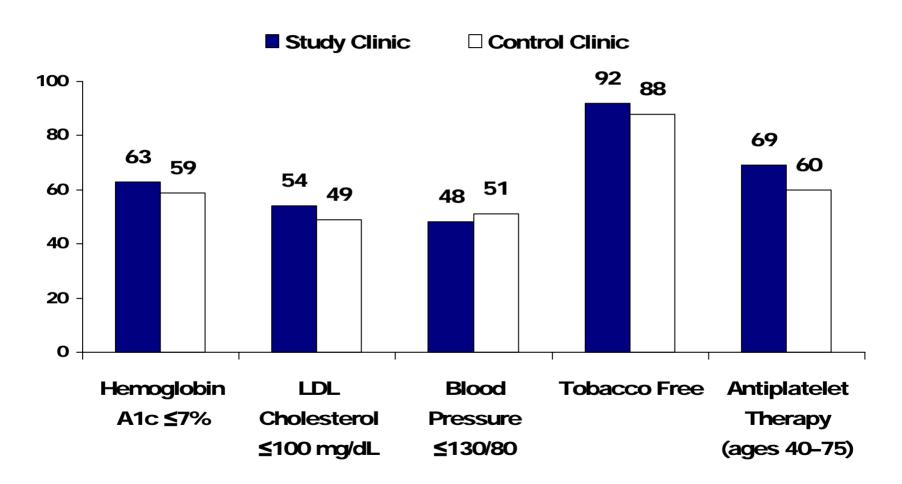


Exhibit 3. Clinical Outcomes for a Chronic Disease Management Pilot Program and a Control Clinic at MeritCare Health System

Percentage of diabetic patients (2005)

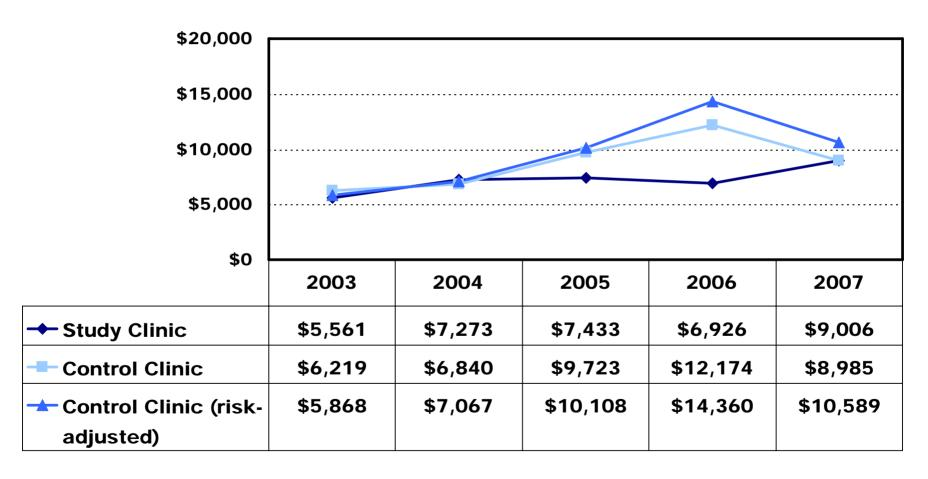


Note: LDL = low-density lipoprotein.

Source: Adapted from S. M. Gerlach, J. Rice, D. Hanekom et al., *Outcomes of a Provider-Based Diabetes Disease Management Pilot Program* (Fargo, N.D.: Blue Cross Blue Shield of North Dakota, Jan. 2007).

Exhibit 4. Financial Outcomes at Two MeritCare Primary Care Clinics Participating in a Chronic Disease Management Pilot Program

Annual global expenditures per member*



^{*} Pilot program began at the study site in 2005 and was adopted by the control site in 2006. Source: J. Rice and D. Hanekom, "The Advanced Medical Home: Yesterday, Today and Tomorrow," presentation at the Distinctively Blue and Focus on Providers Conference, Denver, Apr. 2008.

Exhibit 5. Services Funded by Grants Awarded to Northland Healthcare Alliance

<u>Applicant</u>	<u>Purpose</u>	<u>Award</u>
Northland Healthcare Alliance	Multiyear CAP† grants	\$1,990,523
Northland Healthcare Alliance	Telecare Network Health Management Project	\$820,840
Northland Healthcare Alliance	Rural Telemedicine Network	\$654,038
Northland Health Partners	Community Health Center	\$617,400
Sakakwea Medical Center	Behavioral Health Services	\$590,671
West River Regional	Managed Care	\$571,880
Garrison Memorial Hospital	Systematic Disease Management (Diabetes)	\$565,730
Northland Healthcare PACE	PACE [‡] Development	\$500,000
All Other Grants		<u>\$235,937</u>
	Total	\$6,547,019

[†] CAP = Community Action Program; ‡ PACE = Program of All-Inclusive Care for the Elderly. Source: Adapted from T. Cox, "Northland Healthcare Alliance," presentation to the Commission on a High Performance Health System, July 2007.

Exhibit 6. Distribution of Telepharmacy Sites in the North Dakota Telepharmacy Project

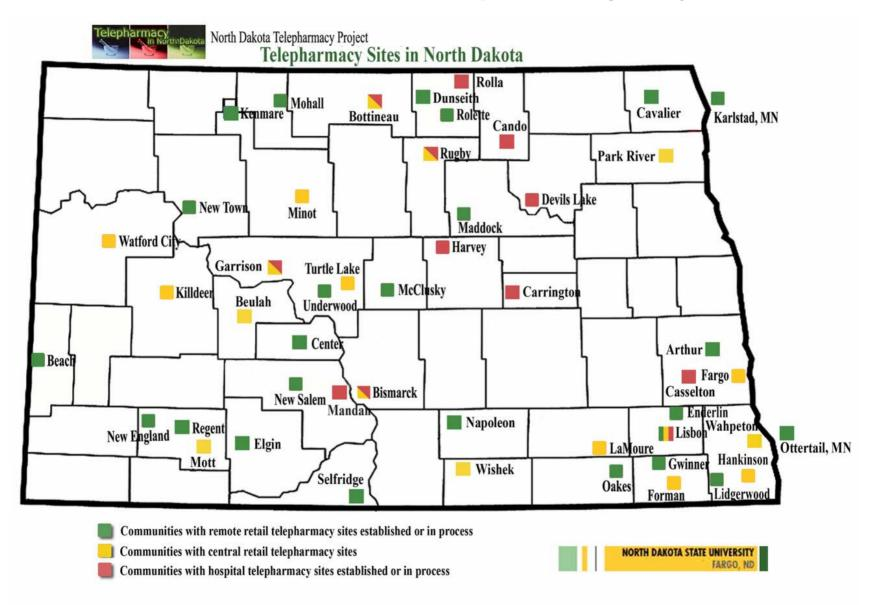


Exhibit 7. Development of Pharmacy Sites in the North Dakota Telepharmacy Project

