Exhibit 1. After The End of the Affordable Care Act's Second Open Enrollment Period, the Percentage of Uninsured U.S. Adults Was 13 Percent

Percent adults ages 19-64 uninsured

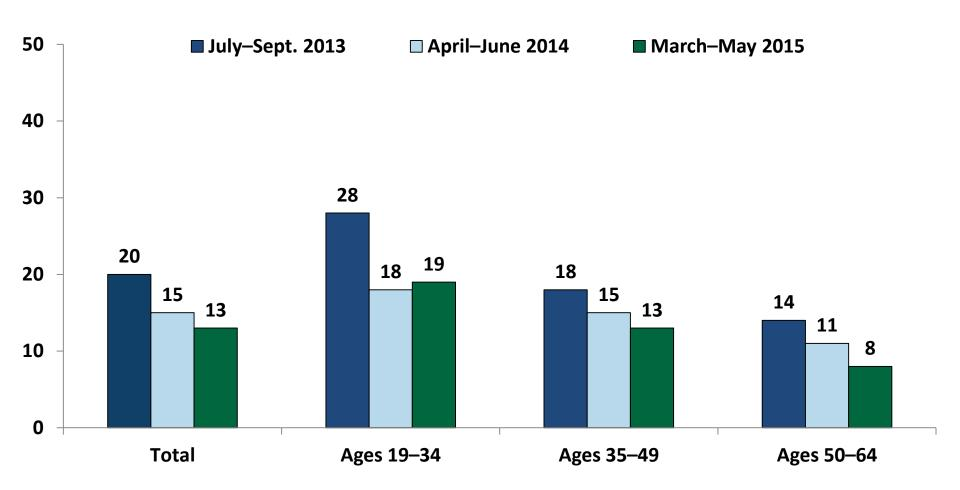
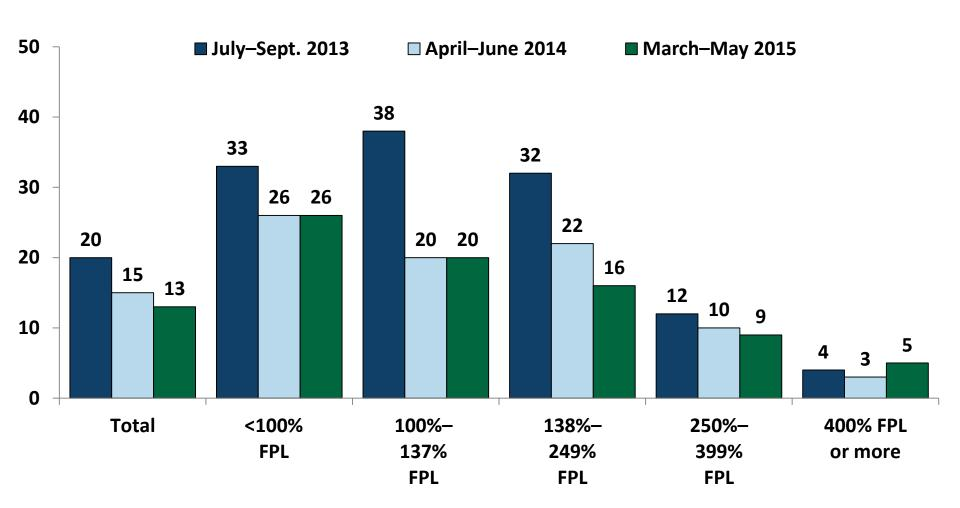


Exhibit 2. Uninsured Rates Among Low-Income Adults Remain Higher Than Among Those Adults with Higher Incomes

Percent adults ages 19-64 uninsured

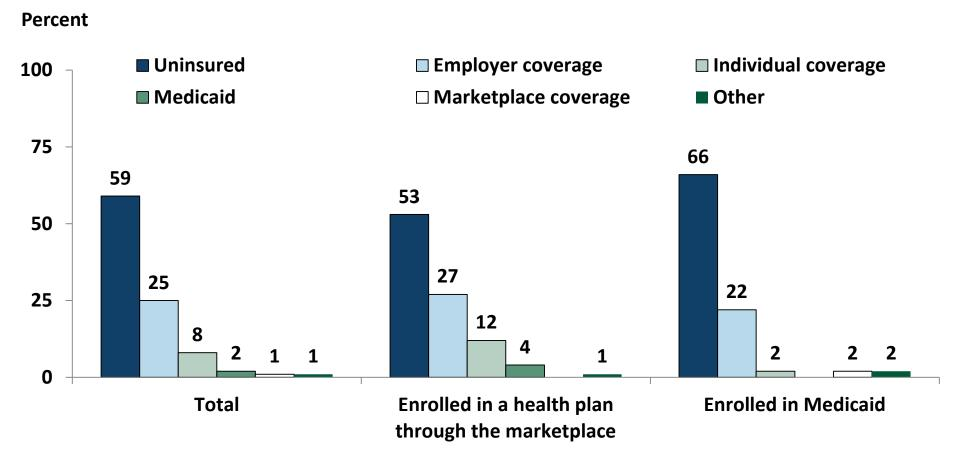


Note: FPL refers to federal poverty level.

Source: The Commonwealth Fund Affordable Care Act Tracking Surveys, July-Sept. 2013, April-June 2014, and March-May 2015.

Exhibit 3. More Than Half of Adults Who Enrolled in Marketplace Plans or Medicaid Were Uninsured Before Getting Their New Plan

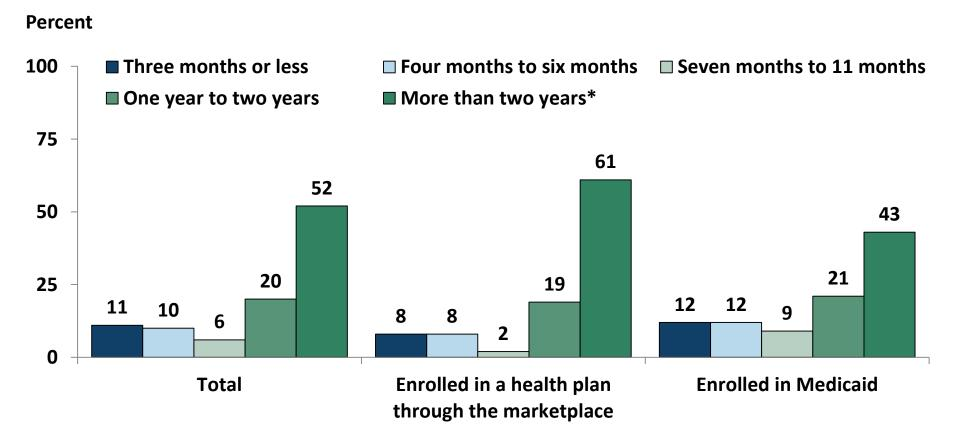
What type of health insurance did you have prior to getting your marketplace or Medicaid coverage?



Adults ages 19–64 who are currently enrolled in marketplace coverage or have had Medicaid for less than two years

Exhibit 4. Most Adults Who Were Uninsured Before Getting New Coverage Had Been Uninsured for a Year or More

At the time you got your marketplace or Medicaid coverage, how long had you been uninsured?

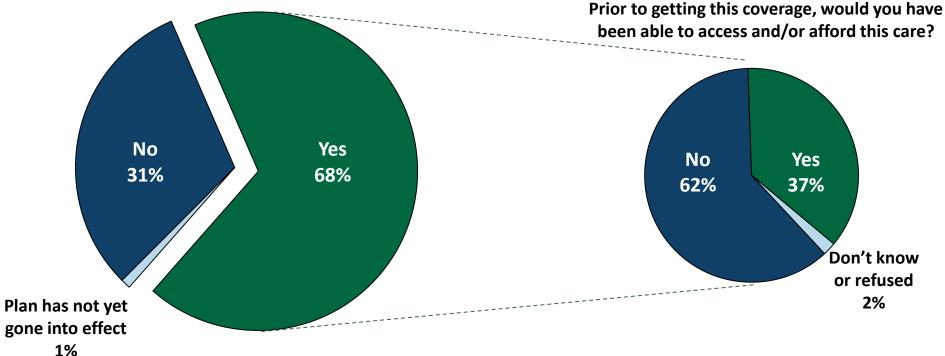


Adults ages 19–64 who were uninsured before gaining their Medicaid or marketplace coverage

^{*} Includes those who reported never having had insurance. Source: The Commonwealth Fund Affordable Care Act Tracking Survey, March–May 2015.

Exhibit 5. Sixty-Two Percent of Adults with Marketplace or Medicaid Coverage Who Had Used Their Plan Said They Would Not Have Been Able to Access or Afford This Care Before

Over the time that you have had your health coverage through the marketplace or Medicaid, have you used this coverage to visit a doctor, hospital, or other health care provider, or to pay for prescription drugs?



Adults ages 19-64 who are currently enrolled in marketplace coverage or have had Medicaid for less than two years

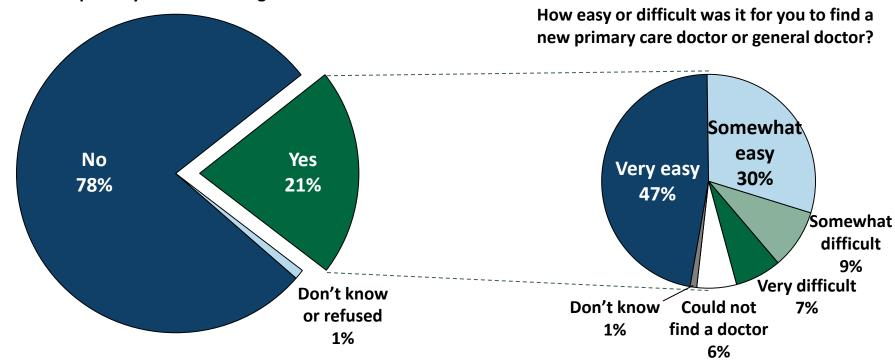
Adults ages 19–64 who have used new health insurance plan

Note: Segments may not sum to 100 percent because of rounding.

Source: The Commonwealth Fund Affordable Care Act Tracking Survey, March–May 2015.

Exhibit 6. More Than Three-Quarters of Adults with Medicaid or Marketplace Coverage Who Tried to Find a New Primary Care Doctor Found It Very or Somewhat Easy

Over the time you have had your health coverage through the marketplace or Medicaid, have you tried to find a new primary care doctor or general doctor?



Adults ages 19-64 who are currently enrolled in marketplace coverage or have had Medicaid for less than two years

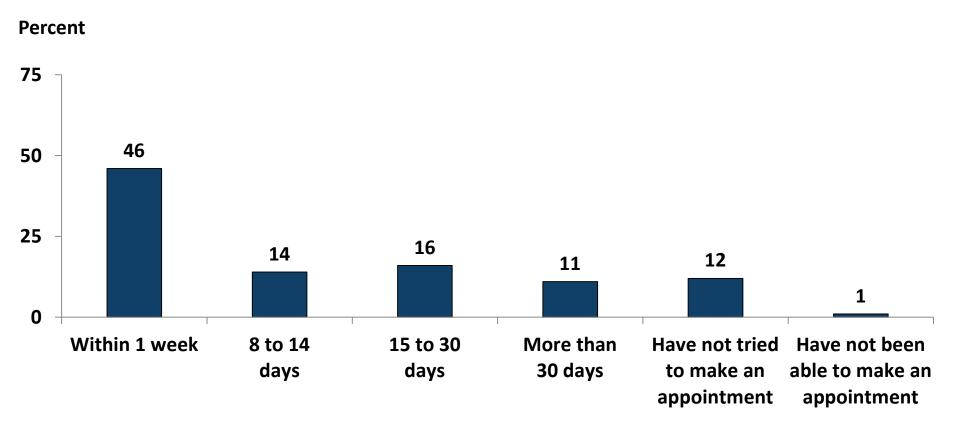
Adults ages 19–64 who have tried to find new primary care or general doctor

Note: Segments may not sum to 100 percent because of rounding.

Source: The Commonwealth Fund Affordable Care Act Tracking Survey, March–May 2015.

Exhibit 7. Sixty Percent of Those Who Found a Primary Care Doctor Got an Appointment Within Two Weeks

How long did you have to wait to get your first appointment to see this doctor?



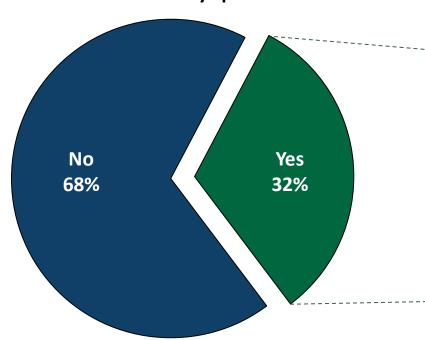
Adults ages 19–64 who are currently enrolled in marketplace coverage or have had Medicaid for less than two years and tried to find a primary care doctor or general doctor since getting new coverage*

^{*} Does not include those who were not able to find a doctor.

Source: The Commonwealth Fund Affordable Care Act Tracking Survey, March–May 2015.

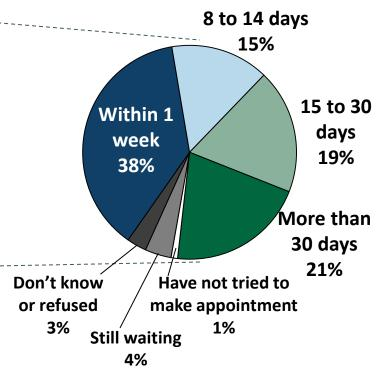
Exhibit 8. Fifty-Three Percent of Adults with Marketplace or Medicaid Coverage Who Needed a Specialist Got an Appointment Within Two Weeks

Over the time you have had your health coverage through the marketplace or Medicaid, have you seen or needed to see any specialist doctors?



Adults ages 19-64 who are currently enrolled in marketplace coverage or have had Medicaid for less than two years

How long did you have to wait to get your first appointment to see this specialist?

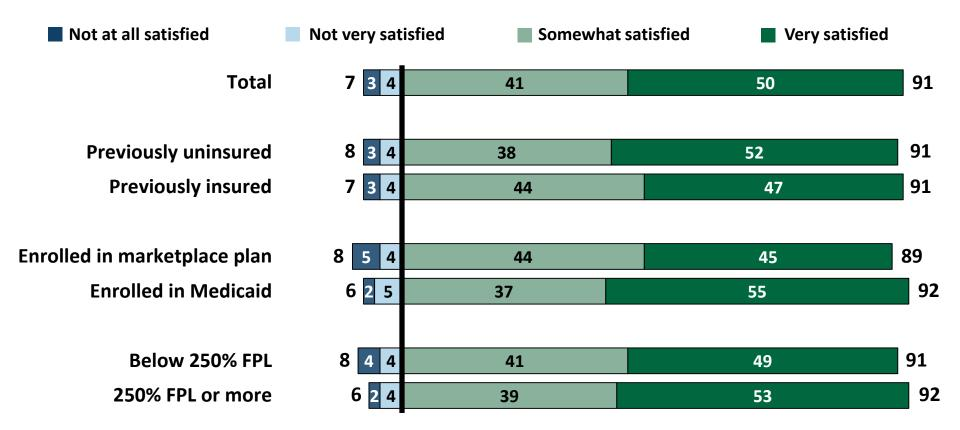


Adults ages 19–64 who needed to see specialist

Note: Segments may not sum to 100 percent because of rounding. Source: The Commonwealth Fund Affordable Care Act Tracking Survey, March–May 2015.

Exhibit 9. Most Adults with Marketplace or Medicaid Coverage Who Have Used Their Plans Were Satisfied with the Doctors Covered

Since you switched/gained your insurance, how satisfied are you with the doctors covered by your new insurance?



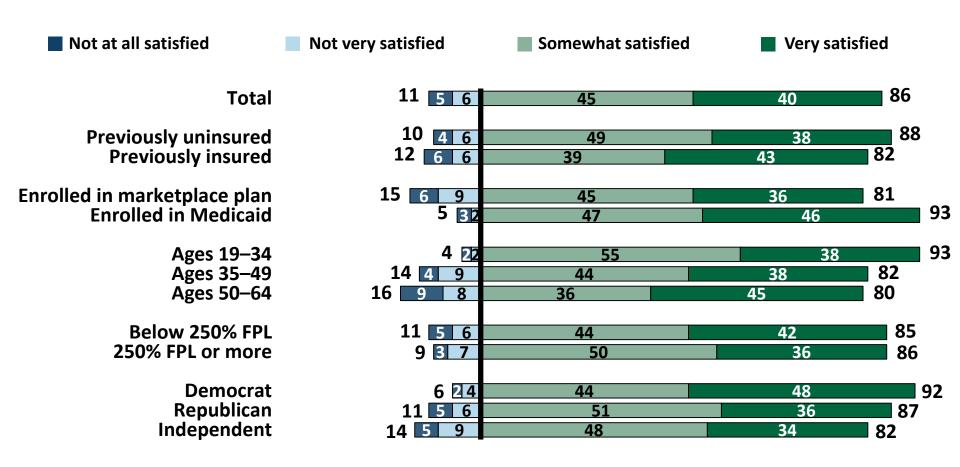
Adults ages 19–64 who are currently enrolled in marketplace coverage or have had Medicaid for less than two years and have used coverage

Notes: Segments may not sum to indicated total because of rounding. Bars may not sum to 100 percent because of don't know/refusal to respond. FPL refers to federal poverty level.

Source: The Commonwealth Fund Affordable Care Act Tracking Survey, March-May 2015.

Exhibit 10. More Than Eight of 10 Adults with Marketplace or Medicaid Coverage Were Satisfied with It

Overall, how satisfied are you with your health insurance?



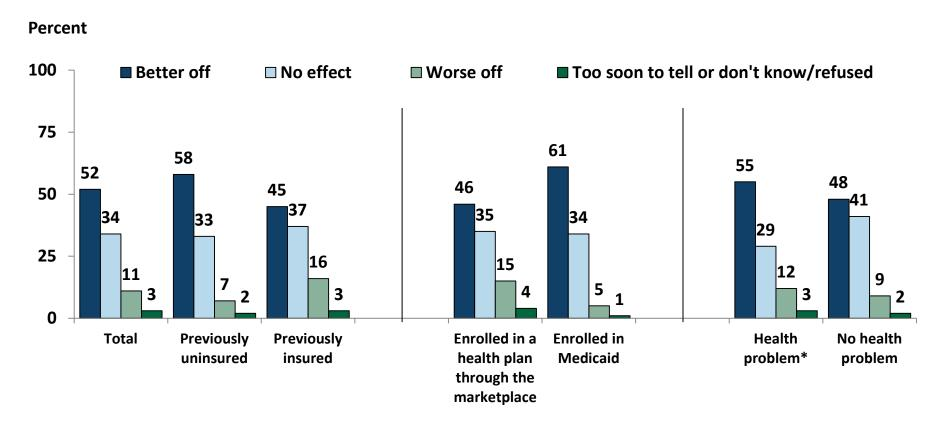
Adults ages 19–64 who are currently enrolled in marketplace coverage or have had Medicaid for less than two years

Notes: Segments may not sum to indicated total because of rounding. Bars may not sum to 100 percent because of don't know/refusal to respond. FPL refers to federal poverty level.

Source: The Commonwealth Fund Affordable Care Act Tracking Survey, March–May 2015.

Exhibit 11. About Half of Adults with New Coverage Said They Were Better Off Now

Since obtaining Medicaid or health coverage through the marketplace, would you say you are better off now or worse off now than before you had this coverage, or has there been no effect?



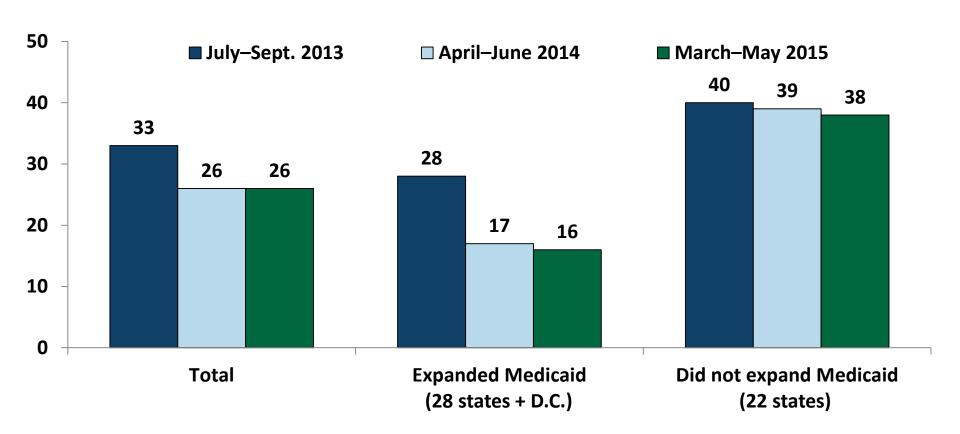
Adults ages 19–64 who are currently enrolled in marketplace coverage or have had Medicaid for less than two years

^{*} Respondent said health status was fair or poor or said they had at least one of the following chronic diseases: hypertension or high blood pressure; heart disease; diabetes; asthma, emphysema, or lung disease; high cholesterol; depression or anxiety.

Source: The Commonwealth Fund Affordable Care Act Tracking Survey, March—May 2015.

Exhibit 12. Uninsured Rates Among Low-Income Adults in States That Have Not Expanded Medicaid Are More Than Twice That of Those in Medicaid Expansion States

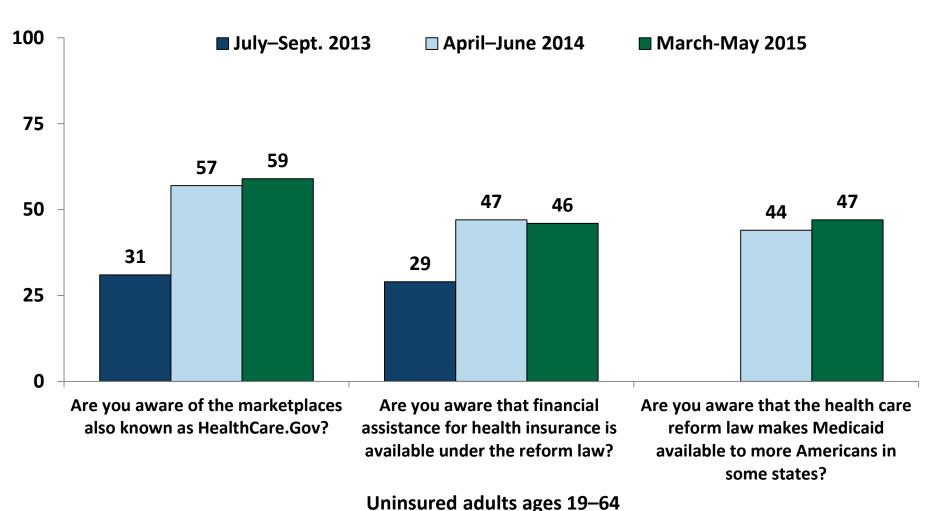
Percent adults ages 19-64 with incomes below 100 percent of poverty who were uninsured



Note: The following states expanded their Medicaid program and began enrolling individuals in March 2015 or earlier: AR, AZ, CA, CO, CT, DE, HI, IA, IN, IL, KY, MA, MD, MI, MN, ND, NH, NJ, NM, NV, NY, OH, OR, PA, RI, VT, WA, WV, and the District of Columbia. All other states were considered to have not expanded. Source: The Commonwealth Fund Affordable Care Act Tracking Surveys, July–Sept. 2013, April–June 2014, and March–May 2015.

Exhibit 13. Many Uninsured Adults Continue to Lack Awareness of the Marketplaces, Financial Assistance, and Medicaid Expansion





Notes: FPL refers to federal poverty level. Question wording was slightly different between the three surveys. Respondents were not asked about Medicaid expansion awareness in 2013.

Source: The Commonwealth Fund Affordable Care Act Tracking Surveys, July-Sept. 2013, April-June 2014, and March-May 2015.

Exhibit 14. Reasons Cited by Uninsured Adults for Not Visiting the Marketplace

You said that you have not visited the marketplace to shop for health insurance. What are the reasons you did not visit the marketplace? Is it because...?

Percent **75** 60 **50** 39 **37** 28 23 25 12 0 Did not think you Did not think you Have been too Did not think you Went someplace Some other could afford would be eligible need health else to look for busy reason health insurance for health insurance coverage

Uninsured adults ages 19–64 who are aware of the marketplaces but did not visit to shop for coverage

Note: Respondents could report more than one reason for not visiting the marketplace. Source: The Commonwealth Fund Affordable Care Act Tracking Survey, March–May 2015.

insurance