Exhibit 1 Number of Unemployed Workers, January–June 2020



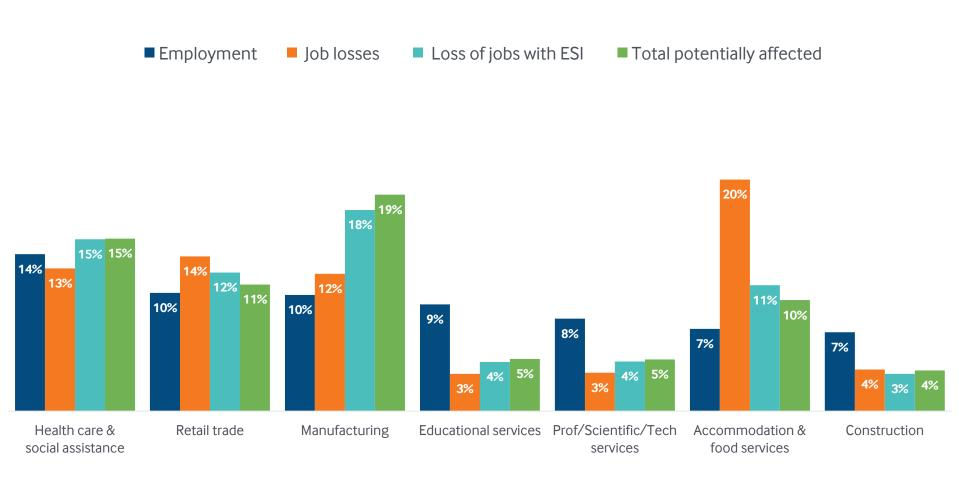
Note: Unemployed workers are defined as individuals who have filed and been determined eligible for unemployment benefits, have experienced at least one week of unemployment, and have filed a "continued claim" for unemployment benefits in a subsequent week.

Data: U.S. Department of Labor, Employment and Training Administration, Office of Unemployment Insurance, ETA 203 – Characteristics of the Insured Unemployed (DOL, n.d.).



Exhibit 3

Shares of Prepandemic Employment, June Unemployment, Loss of Jobs with ESI, and Total Potentially Affected, by Selected Industry



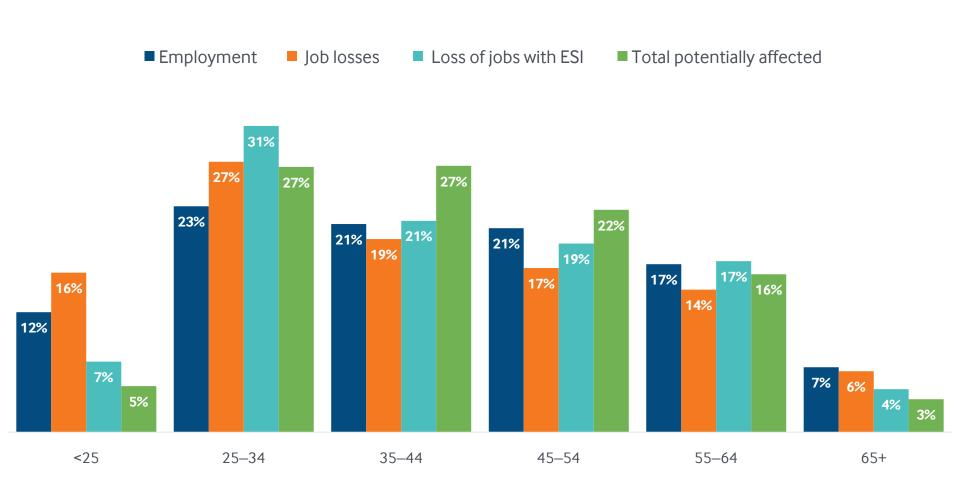
Notes: These industries account for 66% of employment prepandemic, and 69% of postpandemic job losses. ESI = employer-sponsored health insurance.

Data: Authors' analysis of state-level unemployment insurance claims, U.S. Department of Labor, Employment, and Training Administration; and the 2019 Annual Social and Economic Supplement to the Current Population Survey.



Exhibit 5

Shares of Prepandemic Employment, June Unemployment, Loss of Jobs with ESI, and Total Potentially Affected, by Age Group

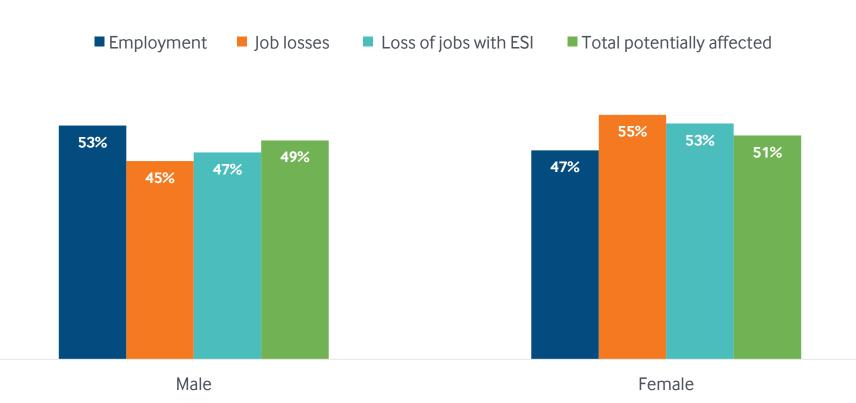


Data: Authors' analysis of state-level unemployment insurance claims, U.S. Department of Labor, Employment, and Training Administration; and the 2019 Annual Social and Economic Supplement to the Current Population Survey.



Exhibit 6

Shares of Prepandemic Employment, June Unemployment, Loss of Jobs with ESI, and Total Potentially Affected, by Gender



Data: Authors' analysis of state-level unemployment insurance claims, U.S. Department of Labor, Employment, and Training Administration; and the 2019 Annual Social and Economic Supplement to the Current Population Survey.

